# CS Specially designed eBook for complete JEE syllabus

- > JEE preparation strategy & direction, speedy revision Chapter-wise important Problem-Solving
- Theory, Formulas & Diagrams to crack JEE
- > Detailed high quality video lectures by experienced faculties
- ▶ JEE full preparation for Class XI & XII





### JEE-NEET-AIIMS-CBSE-FOUNDATION www.misostudy.com

2 8929803804 (MON-FRI: 9am-6pm) support@misostudy.com MISO STUDY INDIA PVT. LTD. 2ND FLOOR 65-A, OMPRO TOWER, KALU SARAI, NEW DELHI, DELHI 110016

## Class 11 | Physics

## 01 Units and Measurement





### Scientific eBook

This is a sample eBook. The eBook provides chapter-wise theories and examples, formulas, diagrams, and Exam pattern Problem-Solving of the full syllabus.

### Complete video lectures

The theory and Problem-Solving in this eBook provide specially designed the video lectures by experienced faculties. Get Free trial and preview on Misostudy.com.



### 01. Physical Quantities

All the quantities which are used to describe the laws of physics are known as *physical* quantities.

Classification : Physical quantities can be classified on the following bases :

### (A) Based on their directional properties

- I. Scalars : The physical quantities which have only magnitude but no direction are called scalar quantities.
  - mass, density, volume, time, etc. e.g.
- **II.** Vectors: The physical quantities which both magnitude and direction and obey laws of vector algebra are called vector quantities.
  - e.g. displacement, force, velocity, etc.

### (B) Based on their dependency

I. Fundamental or base quantities : The quantities which do not depend upon other quantities for their complete definition are known as fundamental or base quantities.

length, mass, time, etc. e.g.

II. Derived quantities : The quantities which can be expressed in terms of the fundamental quantities are known as derived quantities.

Speed (=distance/time), volume, acceleration, force, pressure, etc. e.g.

**Example** 

Classify the quantities displacement, mass, force, time, speed, velocity, acceleration, pressure and work under the following categories:

- (a) base and scalar
- (b) base and vector
- (c) derived and scalar
- (d) derived and vector
- (a) mass, time Solution
  - (b) displacement
  - (c) speed, pressure, work
  - (d) force, velocity, acceleration

### 02. Units of Physical Quantities

The chosen reference standard of measurement in multiples of which, a physical quantity is expressed is called the unit of that quantity.

### System of Units

- **FPS or British Engineering system :** In this system length, mass and time are taken as (i) fundamental quantities and their base units are foot (ft), pound (lb) and second (s) respectively.
- (ii) CGS or Gaussian system : In this system the fundamental quantities are length, mass and time and their respective units are centimeter (cm), gram (g) and second (s).
- (iii) MKS system : In this system also the fundamental quantities are length, mass and time but their fundamental units are metre (m), kilogram (kg) and second (s) respectively.



JEE-NEET-AIIMS-CBSE-FOUNDATION www.misostudy.com

2 8929803804 (MON-SAT:9am-6pm) support@misostudy.com MISO STUDY INDIA PVT. LTD. 2ND FLOOR 65-A, OMPRO TOWER, KALU SARAI, NEW DELHI, DELHI 110016 (iv) International system (SI) of units : This system is modification over the MKS system and so it is also known as *Rationalised MKS* system. Besides the three base units of MKS system four fundamental and tow supplementary units are also included in this system.

SI BASE QUANTITIES AND THEIR UNITS				
S. No.	Physical quantity	Unit	Symbol	
1	Length	metre	m	
2	Mass	kilogram	kg	
3	Time	second	S	
4	Temperature	kelvin	K	
5	Electric current	ampere	А	
6	Luminous intensity	candela	cd	
7	Amount of substance	mole	mol	

### **03.** Classification of Units

The units of physical quantities can be classified as follows :

### (i) Fundamental or base units

The units of fundamental quantities are called *base units*. In SI there are seven base units.

### (ii) Derived units

The units of derived quantities or the units that can be expressed in terms of the base units are called *derived units*.

e.g. unit of speed =  $\frac{\text{unit of distance}}{\text{unit of time}} = \frac{\text{metre}}{\text{second}} = \text{m/s}$ 

Some derived units are named in honour of great scientists.

e.g. unit of force - newton (N), unit of frequency - hertz (Hz), etc.

### (iii) Supplementary units

In International System (SI) of units two *supplementary units* are also defined viz. radian (rad) for plane angle and steradian (sr) for solid angle.

- radian : 1 radian is the angle subtended at the centre of a circle by and arc equal in length to the radius of the circle.
- **steradian :** 1 steradian is the solid angle subtended at the centre of a sphere, by the surface of the sphere which is equal in area to the square of the radius of the sphere.

### (iv) Practical units

Due to the fixed sizes of SI units, some *practical units* are also defined for both fundamental and derived quantities. e.g. light year (ly) is a practical unit of distance (a fundamental quantity) and horse power (hp) is a practical unit of power (a derived quantity).

Practical units may or may not belong to a particular system of units but can be expressed in any system of units.

e.g. 1 mile =  $1.6 \text{ km} = 1.6 \times 10^3 \text{ m} = 1.6 \times 10^5 \text{ cm}$ .



### JEE·NEET·AIIMS·CBSE·FOUNDATION www.misostudy.com

 ช7 8929803804 (MON-SAT:9am-6pm) support@misostudy.com MISO STUDY INDIA PVT. LTD. 2ND FLOOR 65-A, OMPRO TOWER, KALU SARAI, NEW DELHI, DELHI 110016



1

### **Conversion factors**

To convert a physical quantity from one set of units to the other, the required multiplication factor is called *conversion factor*.

Magnitude of a physical quantity = numeric value (n)  $\times$  unit (u)

While conversion from one set of units to the other the magnitude of the quantity must remain same. Therefore

$$n_1 u_1 = n_2 u_2$$
 or  $n u = constant$  or  $n \propto \frac{1}{u}$ 

This is the numeric value of a physical quantity is inversely proportional to the base unit. e.g. 1m = 100 cm = 3.28 ft = 39.4 inch(SI) (CGS) (FPS)

ExampleThe acceleration due to gravity is 9.8 m s<sup>-2</sup>. Given its value in ft s<sup>-2</sup>SolutionAs 1m = 3.2 ft $\therefore$ 9.8 m/s<sup>2</sup> = 9.8 × 3.28 ft/s<sup>2</sup> = 32.14 ft/s<sup>2</sup>  $\approx$  32 ft/s<sup>2</sup>

### 04. Dimensions

Dimensions of a physical quantity are the powers for exponents to which the base quantities are raised to represent that quantity.

### **Dimensional formula**

The dimensional formula of any physical quantity is that expression which represents how and which of the base quantities are included in that quantity.

It is written by enclosing the symbols for base quantities with appropriate powers in square brackets i.e. []

e. g. Dimensional formula of mass in  $[M^1L^0 T^0]$  is the dimensional formula of the force and the dimensions of force are 1 in mass, 1 in length and -2 in time

### 05. Applications of Dimensional Analysis

### (i) To convert a physical quantity from one system of units to the other :

This is based on a fact that magnitude of a physical quantity remains same whatever system is used for measurement i.e. magnitude = numeric value (n) × unit (u) = constant or  $n_1u_1 = n_2u_2$ 

So if a quantity is represented by [M<sup>a</sup>L<sup>b</sup>T<sup>c</sup>]

$$\textbf{Then} \quad \boxed{n_2 = n_1 \left(\frac{u_1}{u_2}\right) = n_1 \left(\frac{M_1}{M_2}\right)^a \left(\frac{L_1}{L_2}\right)^b \left(\frac{T_1}{T_2}\right)^c}$$



WWW.MISOSTUDY.COM ☎ 8929803804 (MON-SAT:9am-6pm) support@misostudy.com MISO STUDY INDIA PVT. LTD. 2ND FLOOR 65-A, OMPRO TOWER, KALU SARAI, NEW DELHI, DELHI 110016



Here

 $n_2$  = numerical value in II system  $n_1$  = numerical value in I system  $M_1$  = unit of mass in I system  $M_2$  = unit of mass in II system  $L_1$  = unit of length in I system  $L_2$  = unit of length in II system  $T_1$  = unit of time in I system

 $T_2$  = unit of time in II system

**Example Solution** 

Convert 1 newton (SI unit of force) into dyne (CGS unit of force) The dimensional equation of force is  $[F] = [M^1 L^1 T^{-2}]$ 

Therefore if n1, u1, and n2, u2, corresponds to SI & CGS units respectively, then

 $n_{2} = n \left[ \frac{M_{1}}{M_{2}} \right]^{1} \left[ \frac{L_{1}}{L_{2}} \right]^{1} \left[ \frac{T_{1}}{T_{2}} \right]^{-2} = 1 \left[ \frac{kg}{g} \right] \left[ \frac{m}{cm} \right] \left[ \frac{s}{s} \right]^{-2} = 1 \times 1000 \times 100 \times 1 = 10^{5} ::$ 1 newton =  $10^5$  dyne.

### (ii) To check the dimensional correctness of a given physical relation

If in a given relation, the terms on both the sides have the same dimensions, then the relation is dimensionally correct. This is known as the principle of homogeneity of dimensions.

Check the accuracy of the relation  $T = 2\pi \sqrt{\frac{L}{g}}$  for a simple pendulum using **Example** The dimensions of LHS = the dimension of  $T = [M^0 L^0 T^1]$ The dimensions of RHS  $= \left(\frac{\text{dimensions of } \leq \text{ngth}}{\text{dimensions of acceleration}}\right)^{1/2}$  (::  $2\pi$  is a **Solution** dimensionless constant)  $= \left[\frac{L}{LT^{-2}}\right]^{1/2} = [T^{2}]^{1/2} = [T] = [M^{0} L^{0} T^{1}]$ 

Since the dimensions are same on both the sides, the relation is correct.

### (iii) To derive relationship between different physical quantities

Using the same principle of homogeneity of dimensions new relations among physical quantities can be derived if the dependent quantities are known.

**Example** It is known that the time of revolution T of a satellite around the earth depends on the universal gravitational constant G, the mass of the earth M, and the radius of the circular orbit R. Obtain an expression for T using dimensional analysis.  $[T] = [G]^{a} [M]^{b} [R]^{c}$ We have  $[M]^{0}[L]^{0}[T]^{1} = [M]^{-a}[L]^{3a}[T]^{-2a} \times [M]^{b} \times [L]^{c} = [M]^{b-a}[L]^{c+3a}[T]^{-2a}$ **Solution** Comparing the exponents For  $[T]: 1 = -2a \implies a = -\frac{1}{2}$  For  $[M]: 0 = b - a \implies b = a = -\frac{1}{2}$ For [L]:  $0 = c + 3a \implies c = -3a = \frac{3}{2}$ 



### JEE·NEET·AIIMS·CBSE·FOUNDATION www.misostudy.com

む 8929803804 (MON-SAT:9am-6pm) support@misostudy.com MISO STUDY INDIA PVT. LTD. 2ND FLOOR 65-A, OMPRO TOWER, KALU SARAI, NEW DELHI, DELHI 110016



Putting the values we get  $T \propto G^{-1/2} M^{-1/2} R^{3/2} \Longrightarrow T \propto \sqrt{\frac{R^3}{GM}}$ 

The actual expression is  $T = 2\pi \sqrt{\frac{R^3}{GM}}$ 

### Dimensions of trigonometric, exponential, logarithmic function etc.

All trigonometric, exponential and logarithmic functions and their arguments are dimensionless.

NOTE IN Trigonometric function  $\sin\theta$  and its argument  $\theta$  are dimensionless.

### 06. Limitations of this Method

- In Mechanics the formula for a physical quantity depending one more than three physical quantities cannot be derived. It can only be checked.
- This method can be used only if the dependency is of multiplication type. The formulae containing exponential, trigonometrical and logarithmic functions cant't be derived using this method. Formulae containing more than one term which are added or subtracted like s = ut  $+at^2$  /2 also can't be derived.
- The relation derived from this method gives no information about the dimensionless constants.
- If dimensions are given, physical quantity may not be unique as many physical quantities have the same dimensions.
- It gives no information whether a physical quantity is a scalar or a vector.

### 07. Significant Figures or Digits

The significant figure (SF) in a measurement are the figure or digits that are known with certainity plus one that is uncertain.

Significant figures in a measured value of a physical quantity tell the number of digits in which we have confidence. Larger the number of significant figure obtained in a measurement, greater is its accuracy and vice versa.

### Rules to find out the number of significant figures

- I Rule : All the non-zero digits are significant e.g. 1984 has 4 SF.
- II Rule All the zeros between two non-zero digits are significant. e.g. 10806 has 5 : SF
- All the zeros to the left of first non-zero digit are not significant. e.g. 00108 **III Rule** : has 3 SF.
- **IV Rule** If the number is less than 1, zeros on the right of the decimal point but to : the left of the first non-zero digit are not significant. e.g. 0.002308 has 4 SF.
- V Rule The trailing zeros (zeros to the right of the last non-zero digit) in a number : with a decimal point are significant. e.g. 01.080 has 4 SF.



www.misostudy.com 2 8929803804 (MON-SAT:9am-6pm) support@misostudy.com MISO STUDY INDIA PVT. LTD. 2ND FLOOR 65-A, OMPRO TOWER, KALU SARAI, NEW DELHI, DELHI 110016



Specially designed video lectures on Misostudy.com

- VI Rule : The trailing zeros in a number without a decimal point are not significant e.g. 010100 has 3 SF. But if the number comes from some actual measurement then the trailing zeros become significant. e.g. m = 100 kg has 3 SF.
- **VII Rule :** When the number is expressed in exponential form, the exponential term does not affect the number of S.F. For example in  $x = 12.3 = 1.23 \times 10^{1} = 0.123 \times 10^{2} = 0.0123 \times 10^{3} = 123 \times 10^{-1}$  each term has 3 SF only.

### Rules for arithmetical operations with significant figures

- I Rule
- In addition or subtraction the number of decimal places in the result should be equal to the number of decimal places of that term in the operation which contain lesser number of decimal places. e.g. 12.587 12.5 = 0.087 = 0.1 (∵ second term contain lesser i.e. one decimal place)
- **II Rule** : In multiplication or division, the number of SF in the product or quotient is same as the smallest number of SF in any of the factors. e.g.  $4.0 \times 0.12 = 0.484 = 0.48$
- To avoid the confusion regarding the trailing zeros of the numbers without the decimal point the best way is to report every measurement in scientific notation (in the power of 10). In this notation every number is expressed in the form a × 10b, where a is the base number between 1 and 10 and b is any positive or negative exponent of 10. The base number (a) is written in decimal form with the decimal after the first digit. While counting the number of SF only base number is considered (Rule VII).
- The change in the unit of measurement of a quantity does not effect the number of SF. For example in 2.308 cm = 23.08 mm = 0.02308 m = 23080 µm each term has 4 SF.

*Example* Write down the number of significant figures in the following.

(a) 165
(b) 2.05
(c) 34.000 m
(d) 0.005
(e) 0.02340 N m<sup>-1</sup>
(f) 26900
(g) 26900 kg

**Solution** 

(b) 2.05

(a) 165

- (c) 34.000 m
- (d) 0.005
- (e)  $0.02340 \text{ N m}^{-1}$
- (f) 26900
- (g) 26900 kg

- 3 SF (following rule I)
- 3 SF (following rule I & II)
- 5 SF (following rule I & V)
- 1 SF (following rules I & IV)
- 4 SF (following rule I, IV & V)
- 3 SF (see rule VI)
- 5 SF (see rule VI)



#### JEE·NEET·AIIMS·CBSE·FOUNDATION www.misostudy.com

む 8929803804 (MON-SAT:9am-6pm) support@misostudy.com MISO STUDY INDIA PVT. LTD. 2ND FLOOR 65-A, OMPRO TOWER, KALU SARAI, NEW DELHI, DELHI 110016



### 08. Rounding Off

To represent the result of any computation containing more than one uncertain digit, it is rounded off to appropriate number of significant figures.

<b>Rules</b> for	rounding off the numbers :			
I Rule	: If the digit to be rounded off is more than 5, then the preceding digit is			
	increased by one. e.g. $6.87 \approx 6.9$			
II Rule	: If the digit to be rounded off is less than 5, than the preceding digit is			
	unaffected and is left unchanged. e.g. $3.94 \approx 3.9$			
III Rule	: If the digit to be rounded off is 5 than the preceding digit is increased by			
	one if it odd and is left unchanged if it is even. e.g. $14.35 \approx 14.4$ and			
	$14.45 \approx 14.4$			
Example	The length, breadth and thickness of a metal sheet are 4.234 m, 1.005 m and			
	2.01 cm respectively. Give the area and volume of the sheet to correct number			
	of significant figures.			
Solution	length $(l) = 4.234$ m breadth $(b) = 1.005$ m			
	thickness (t) = 2.01 cm = $2.01 \times 10^{-2}$ m			
	Therefore area of the sheet = $2(l \times b + b \times t + t \times l)$			
	$= 2 (4.234 \times 1.005 + 1.005 \times 0.0201 + 0.0201 \times$			
	$4.234) m^2$			
	$= 2 (4.3604739) m^2 = 8.720978 m^2$			
	Since area can contain a max <sup>m</sup> of 3 SF (Rule II of article 4.2) therefore,			
	rounding off, we get			
	Area = $8.72 \text{ m}^2$			
	Like wise volume = $l \times b \times t = 4.234 \times 1.005 \times 0.0201 \text{ m}^3 = 0.0855289 \text{ m}^3$			
	Since volume can contain 3 SF, therefore, rounding off, we get			
	Volume = $0.0855 \text{ m}^3$			

### 09. Order of Magnitude

Order of magnitude of a quantity is the power of 10 required to represent that quantity. This power is determined after rounding off the value of the quantity properly. For rounding off, the last digit is simply ignored if it is less than 5 and, is increased by one if it is 5 or more than 5.

• When a number is divided by  $10^x$  (where x is the order of the number) the result will always lie between 0.5 and 5 i.e.  $0.5 \le N/10^x < 5$ 





Example	Order of magnitude of the following values can be determined as follows : (a) $49 = 4.9 \times 10^1 \approx 10^1$
Solution	$\therefore  \text{Order of magnitude} = 1$ (b) 51 = 5.1 × 10 <sup>1</sup> $\approx 10^2$
Solution	Order of magnitude = 2 (c) $0.049 = 4.9 \times 10^{-2} \approx 10^{-2}$
Solution	(c) 0.019 1.9 1.10 1.10 1.10 $\therefore$ Order of magnitude = -2 (d) 0.050 = $5.0 \times 10^{-2} \approx 10^{-1}$
Solution	$\therefore$ Order of magnitude = -1
Solution	(e) $0.051 = 5.1 \times 10^{-2} \approx 10^{-1}$ $\therefore$ Order of magnitude = -1

### • Accuracy, Precision of Instruments and Errors in Measurement Accuracy and Precision

The result of every measurement by any measuring instrument contains some uncertainty. This uncertainty is called error. Every calculated quantity which is based on measured value, also has an error. Every measurement is limited by the reliability of the measuring instrument and skill of the person making the measurement. If we repeat a particular measurement, we usually do not get precisely the same result as each result is subjected to some experimental error. This imperfection in measurement can be described in terms of accuracy and precision. The accuracy of a measurement is a measure of how close the measured value is to the true value of the quantity. Precision tells us to what resolution or limit the quantity is measured, we can illustrate the difference between accuracy and precision with help of a example. Suppose the true value of a certain length is 1.234 cm. In one experiment, using a measuring instrument of resolution 0.1 cm, the measured value is found to be 1.1cm, while in another experiment using a measuring device of greater resolution of 0.01m, the length is determined to be 1.53cm. The first measurement has move accuracy (as it is closer to the true value) but less precision (as resolution is only 0.1 cm), while the second measurement is less accurate but more precise.

### 10. Errors

The difference between the true value and the measured value of a quantity is known as the error of measurement.

Errors may arise from different sources and are usually classified as follows

### Systematic or Controllable Errors

Systematic errors are the errors whose causes are known. They can be either positive or negative. Due to the known causes these errors can be minimised. Systematic errors can further be classified into three categories

- (i) **Instrumental errors :-** These errors are due to imperfect design or erroneous manufacture or misuse of the measuring instrument. These can be reduced by using more accurate instruments.
- (ii) Environmental errors :- These are due to the changes in external environmental conditions such as temperature, pressure, humidity, dust vibrations or magnetic and electrostatic fields.



WWW.MISOStudy.com ☎ 8929803804 (MON-SAT:9am-6pm) support@misostudy.com MISO STUDY INDIA PVT. LTD. 2ND FLOOR 65-A, OMPRO TOWER, KALU SARAI, NEW DELHI, DELHI 110016



(iii) Observational errors :- These errors arise due to improper setting of the apparatus or carelessness in taking observations.

### **Random Errors**

These errors are due to unknown causes. Therefore they occur irregularly and are variable in magnitude and sign. Since the causes of these errors are not known precisely they can not be eliminated completely. For example, when the same person repeats the same observation in the same conditions, he may get different readings different times.

Random errors can be reduced by repeating the observation a large number of times and taking the arithmetic mean of all the observations. This mean value would be very close to the most accurate reading.

### NOTE INT

If the number of observations is made n times then the random error reduces to  $\left(\frac{1}{n}\right)$  times.

Gross Errors : Gross errors arise due to human carelessness and mistakes in reading the instruments or calculating and recording the measurement results. For example :-

- (i) Reading instrument without proper initial settings.
- (ii) Taking the observations wrongly without taking necessary precautions.
- (iii) Exhibiting mistakes in recording the observations.
- (iv) Putting improper values of the observations in calculations. These errors can be minimised by increasing the sincerity and alertness of the observer.

### 11. Representation of Errors

Errors can be expressed in the following ways

Absolute Error ( $\Delta a$ ): The difference between the true value and the individual measured value of the quantity is called the absolute error of the measurement.

Suppose a physical quantity is measured n times and the measured values are  $a_1$ ,  $a_2$ ,  $a_3$ .....a<sub>n</sub>. The arithmetic mean (a<sub>m</sub>) of these values is

$$a_{m} = \frac{a_{1} + a_{2} + a_{3} + \dots + a_{n}}{n} = \frac{1}{n} \sum_{i=1}^{n} a_{i} \qquad \dots (i)$$

If the true value of the quantity is not given then mean value  $(a_m)$  can be taken as the true value. Then the absolute errors in the individual measured values are

$$\begin{array}{l} \bigtriangleup a_1 = a_m - a_1 \\ \bigtriangleup a_2 = a_m - a_2 \\ \ldots \\ \bigtriangleup a_n = a_m - a_n \end{array}$$

The arithmetic mean of all the absolute errors is defined as the final or mean absolute error  $(\Delta a)_m$  or  $\Delta a$  of the value of the physical quantity a

$$\left(\Delta a_{m}\right) = \frac{\left|\Delta a_{1}\right| + \left|\Delta a_{2}\right| + \dots + \left|\Delta a_{n}\right|}{n} = \frac{1}{n} \sum_{i=1}^{n} \left|\Delta a_{i}\right| \qquad \dots (ii)$$

So if the measured value of a quantity be 'a' and the error in measurement be  $\Delta a$ , then the true value (at) can be written as



### JEE-NEET-AIIMS-CBSE-FOUNDATION www.misostudy.com

2 8929803804 (MON-SAT:9am-6pm) support@misostudy.com MISO STUDY INDIA PVT. LTD. OMPRO TOWER, KALU SARAI, NEW DELHI, DELHI 110016



$$a_t = a \pm \Delta a$$

...(iii)

**Relative or Fractional Error :** It is defined as the ratio of the mean absolute error  $((\Delta a)_m$  or  $\overline{\Delta a})$  to the true value or the mean value  $(a_m \text{ or } \overline{a})$  of the quantity measured.

Relative or fractional error 
$$=\frac{\text{Mean absolute error}}{\text{Mean value}} = \frac{(\Delta a)_m}{a_m} \text{ or } \frac{\overline{\Delta a}}{\overline{a}}$$
 ...(iv)

When the relative error is expressed in percentage, it is known as percentage error, percentage error = relative error  $\times$  100

or percentage error = 
$$\frac{\text{mean absolute error}}{\text{true value}} \times 100\% = \frac{\Delta a}{a} \times 100\%$$
 ...(v)

### 12. Propagation of Errors in Mathematical Operations

**Rule I :** The maximum absolute error in the sum or difference of the two quantities is equal to the sum of the absolute errors in the individual quantities.

If X = A + B or X = A - B and if  $\pm \Delta A$  and  $\pm \Delta B$  represent the absolute errors in A and B respectively, then the maximum absolute error in  $X = \Delta X = \Delta A + \Delta B$  and

Maximum percentage error
$$=\frac{\Delta X}{X} \times 100$$
...(i)The result will be written as $X \pm \Delta X$ (in terms of absolute error)

or  $X \pm \frac{\Delta X}{X} \times 100\%$  (in terms of percentage error)

**Rule II :** The maximum fractional or relative error in the product or division of quantities is equal to the sum of the fractional or relative errors in the individual quantities.

If 
$$X = A \times B$$
 or  $X = A/B$   
then  $\frac{\Delta X}{X} = \pm \left(\frac{\Delta A}{A} + \frac{\Delta B}{B}\right)$  ...(ii)

**Rule III :** The maximum fractional error in a quantity raised to a power (n) is n times the fractional error in the quantity itself, i.e.

If 
$$X = A^n$$
 then  $\frac{\Delta X}{X} = n\left(\frac{\Delta A}{A}\right)$  ...(viii)  
If  $X = A^p B^q C^r$  then  $\frac{\Delta X}{X} = \left[p\left(\frac{\Delta A}{A}\right) + q\left(\frac{\Delta B}{B}\right) + r\left(\frac{\Delta C}{C}\right)\right]$   
If  $X = \frac{A^p B^q}{C^r}$  then  $\frac{\Delta X}{X} = \left[p\left(\frac{\Delta A}{A}\right) + q\left(\frac{\Delta B}{B}\right) + r\left(\frac{\Delta C}{C}\right)\right]$ 



WWW.MISOStUDY.COM ☎ 8929803804 (MON-SAT:9am-6pm) support@misostudy.com MISO STUDY INDIA PVT. LTD. 2ND FLOOR 65-A, OMPRO TOWER, KALU SARAI, NEW DELHI, DELHI 110016



### **IMPORTANT POINTS**

Systematic errors are repeated consistently with the repetition of the experiment and are produced due to improper conditions or procedures that are consistent in action whereas random errors are accidental and their magnitude and sign cannot be predicated from the knowledge of the measuring system and conditions of measurement. Systematic errors can therefore be minimised by improving experimental techniques, selecting better instruments and improving personal skills whereas random errors can be minimised by repeating the observation several times.
 Mean absolute error has the units and dimensions of the quentity itself whereas fractional

- Mean absolute error has the units and dimensions of the quantity itself whereas fractional or relative error is unitless and dimensionless.
- Absolute errors may be positive in certain cases and negative in other cases.

Example	The initial and final temperatures of water as recorded by an observer are (40.6
	$\pm$ 0.2)°C and (78.3 $\pm$ 0.3)°C. Calculate the rise in temperature with proper error
	limits.
Solution	Given $\theta_1 = (40.6 \pm 0.2)^{\circ}$ C and $\theta_2 = (78.3 \pm 0.3)^{\circ}$ C
	Rise in temp. $\theta = \theta_2 - \theta_1 = 78.3 - 40.6 = 37.7^{\circ}$ C.
	$\Delta \theta = \pm (\Delta \theta_1 + \Delta \theta_2) = \pm (0.2 + 0.3) = \pm 0.5^{\circ}$ C $\therefore$ rise in temperature =

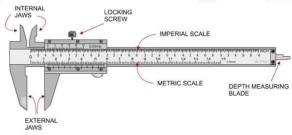
 $(37.7 \pm 0.5)^{\circ}C$ 

### 13. Least Count

The smallest value of a physical quantity which can be measured accurately with and instrument is called the least count (L. C.) of the measuring instrument.

### Least Count of Vernier Callipers

Suppose the size of one main scale division (M.S.D.) is M units and that of one vernier scale division (V. S. D.) is V units. Also let the length of 'a' main scale divisions is equal to the length of 'b' vernier scale divisions.



 $aM = bV \implies V = \frac{a}{b}M$ 

$$\therefore \qquad M - V = M - \frac{a}{b}M \text{ or } \qquad M - V = (\frac{b - a}{b})M$$

The quantity (M-V) is called vernier constant (V. C.) or least count (L. C.) of the vernier callipers.



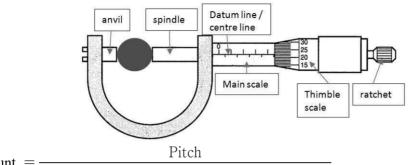
### JEE·NEET·AIIMS·CBSE·FOUNDATION www.misostudy.com

む 8929803804 (MON-SAT:9am-6pm) support@misostudy.com MISO STUDY INDIA PVT. LTD. 2ND FLOOR 65-A, OMPRO TOWER, KALU SARAI, NEW DELHI, DELHI 110016



$$L.C. = M - V = \left(\frac{b-a}{b}\right)M$$

Least Count of screw gauge or spherometer



Least Count = Total number of divisions on the circul scale

where pitch is defined as the distance moved by the screw head when the circular scale is given one complete rotation. i.e.

$$Pitch = \frac{Distance moved by the screw on the linear scale}{No. of full rotations given}$$

- NOTE 🖙 With the decrease in the least count of the measuring instrument, the accuracy of the measurement increases and the error in the measurement decreases.
- NOTE IN The final absolute error in this type of questions is taken to be equal to the least count of the measuring instrument.



JEE-NEET-AIIMS-CBSE-FOUNDATION www.misostudy.com

2 8929803804 (MON-SAT:9am-6pm) support@misostudy.com MISO STUDY INDIA PVT. LTD. 2ND FLOOR 65-A, OMPRO TOWER, KALU SARAI, NEW DELHI, DELHI 110016

### 01 Units and Measurement



Get free trials! Specially designed video lectures on Misostudy.com

### JEE Main Pattern Exercise (1)

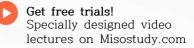
- 1. Force F is given in terms of time t and distance x by  $F = A \sin Ct + B \cos Dx$ . Then the
  - dimensions of  $\frac{A}{B}$  and  $\frac{C}{D}$  are given by
  - (a)  $[MLT^{-2}, M^0L^0T^{-1}]$
  - (b)  $[MLT^{-2}, M^0L^{-1}T^0]$
  - (c)  $[M^0 L^0 T^0, M^0 L T^{-1}]$
  - (d)  $[M^0 L T^{-1}, M^0 L^0 T^0]$
- 2. The velocity of water waves may depend on their wavelength  $\lambda$ , the density of water  $\rho$  and the acceleration due to gravity g. The method of dimensions gives the relation between these quantities as
  - (a)  $v^2 = k\lambda^{-1}g^{-1}\rho^{-1}$ (b)  $v^2 = kg\lambda$ (c)  $v^2 = kg\lambda\rho$ (d)  $v^2 = k\lambda^3g^{-1}\rho^{-1}$ Where k is a dimensionless constant
- 3. In a vernier callipers, N divisions of the main scale coincide with N + m divisions of the vernier scale. What is the value of m for which the instrument has minimum least count?
  (a) 1
  - (b) *N*
  - (c)  $\frac{N}{10}$
  - (d) N/2
- 4. The external and internal diameters of a hollow cylinder are measured to be  $(4.23 \pm 0.01)$  cm and  $(3.89 \pm 0.01)$  cm. The thickness of the wall of the cylinder is
  - (a)  $(0.34 \pm 0.02) cm$
  - (b)  $(0.17 \pm 0.02) cm$
  - (c)  $(0.17 \pm 0.01) cm$
  - (d)  $(0.34 \pm 0.01) cm$
- 5. The vernier constant of a travelling microscope is 0.001 cm. If 49 main scale divisions coincide with 50 vernier scale divisions, then the value of 1 main scale division is
  - (a) 0.1 mm
  - (b) 0.5 mm
  - (c) 0.4 mm
  - (d) 1 mm



WWW.MISOStUDY.COM ☎ 8929803804 (MON-SAT:9am-6pm) support@misostudy.com MISO STUDY INDIA PVT. LTD. 2ND FLOOR 65-A, OMPRO TOWER, KALU SARAI, NEW DELHI, DELHI 110016

AIIMS-CBSE-FOUNDATION

### 01 Units and Measurement



6. The dimensions of  $\frac{1}{2}\varepsilon_0 E^2$  ( $\varepsilon_0$ : permittivity of free space; E : electric field) is

- (a)  $[MLT^{-1}]$
- (b)  $[ML^2 T^{-2}]$
- (c)  $[MLT^{-2}]$
- (d)  $[ML^{-1}T^{-2}]$
- 7. In the relation

$$p = \frac{\alpha}{\beta} e^{-\frac{\alpha Z}{k\theta}}$$

p is pressure, Z is distance, k is Boltzmann constant and  $\theta$  is the temperature. The dimensional formula of  $\beta$  will be

- (a)  $[M^0 L^2 T^0]$
- (b)  $[ML^2 T]$
- (c)  $[ML^0 T^{-1}]$
- (d)  $[M^0 L^2 T^{-1}]$

8. The period of oscillation of a simple pendulum is  $T=2\pi\sqrt{\frac{L}{g}}$ . Measured value of L is 20.0 cm known to 1 mm accuracy and time for 100 oscillations of the pendulum is found to be 90s

using a wrist watch of 1s resolution. The accuracy in the determination of g is

- (a) 3%
- (b) 2%
- (c) 1%
- (d) 5%

9. The current voltage relation of diode is given by I=(e<sup>1000 V/T</sup>−1)mA, where the applied voltage V is in volt and the temperature T is in kelvin. If a student makes an error measuring ±0.01 V while measuring the current of 5 mA at 300 K, what will be the error in the value of current in mA?

- (a) 0.2 mA
- (b) 0.02 mA
- (c) 0.5 mA
- (d) 0.05 mA
- 10. A wire has a mass  $(0.3 \pm 0.003)g$ , radius  $(0.5 \pm 0.005)mm$  and length  $(6 \pm 0.06)cm$ . The maximum percentage error in the measurement of its density is
  - (a) 1
  - (b) 2
  - (c) 3
  - (d) 4



### JEE·NEET·AIIMS·CBSE·FOUNDATION www.misostudy.com 8929803804 (MON-SAT:9am-6pm) support@misostudy.com

MISO STUDY INDIA PVT. LTD. 2ND FLOOR 65-A, OMPRO TOWER, KALU SARAI, NEW DELHI, DELHI 110016



**Answer & Solution** 

ANSWER					
Q1	Q2	Q3	Q4	Q5	
(c)	(b)	(a)	(c)	(b)	
Q6	Q7	Q8	Q9	Q10	
(d)	(a)	(a)	(a)	(d)	



JEE-NEET-AIIMS-CBSE-FOUNDATION www.misostudy.com

2 8929803804 (MON-SAT:9am-6pm) support@misostudy.com MISO STUDY INDIA PVT. LTD. 2ND FLOOR 65-A, OMPRO TOWER, KALU SARAI, NEW DELHI, DELHI 110016



18

### JEE Advanced Pattern Exercise (1)

- 1. Let  $[\varepsilon_0]$  denote the dimensional formula of the permittivity of vacuum. If M = mass, L = length,
  - T = Time and A = electric current, then
  - (a)  $[\varepsilon_0] = [M^{-1}L^{-3}T^2A]$
  - (b)  $[\varepsilon_0] = [M^{-1}L^{-3}T^4A^2]$
  - (c)  $[\varepsilon_0] = [M^{-2}L^2T^{-1}A^{-2}]$
  - (d)  $[\varepsilon_0] = [M^{-1}L^2T^{-1}A^2]$
- 2. Which of the following sets have different dimensions?
  - (a) Pressure, Young's modulus, Stress
  - (b) Emf, Potential difference, Electric potential
  - (c) Heat, Work done, Energy
  - (d) Dipole moment, Electric flux, Electric field
- 3. A quantity X is given by  $\varepsilon_0 L \frac{\Delta V}{\Delta t}$ , where  $\varepsilon_0$  is the permittivity of free space, L is a length,

 $\Delta V$  is a potential difference and  $\Delta t$  is a time interval. The dimensional formula for X is the same as that of

- (a) resistance
- (b) charge
- (c) voltage
- (d) current
- 4. A wire has mass  $(0.3 \pm 0.003)$  g, radius  $(0.5 \pm 0.005)$  mm and length  $(6 \pm 0.06)$  cm. The maximum percentage error in the measurement of its density is
  - (a) 1
  - (b) 2
  - (c) 3
  - (d) 4
- 5. The density of a solid ball is to be determined in an experiment. The diameter of the ball is measured with a screw gauge, whose pitch is 0.5 mm and there are 50 divisions on the circular scale. The reading on the main scale is 2.5 mm and that on the circular scale is 20 divisions. If the measured mass of the ball has a relative error of 2%, the relative percentage error in the density is

www.misostudv.com

JEE-NEET-AIIMS-CBSE-FOUNDATION

2 8929803804 (MON-SAT:9am-6pm) support@misostudy.com

OWER, KALU SARAI, NEW DELHI, DELHI 110016

- (a) 0.9%
- (b) 2.4%
- (c) 3.1%
- (d) 4.2%





### (Q 6 to 7) More than One Correct

- 6. The SI unit of the inductance, the henry can by written as
  - (a) weber/ampere
  - (b) volt-second/ampere
  - (c) joule/ $(ampere)^2$
  - (d) ohm-second
- 7. Let  $[\varepsilon_0]$  denote the dimensional formula of the permittivity of the vacuum and  $[\mu_0]$  that of the permeability of the vacuum. If M = mass, L = length,
  - T = time and I = electric current.
  - (a)  $[\varepsilon_0] = [M^{-1}L^{-3}T^2I]$
  - (b)  $[\varepsilon_0] = [M^{-1}L^{-3}T^4I^2]$
  - (c)  $[\mu_0] = [MLT^{-2}I^{-2}]$
  - (d)  $[\mu_0] = [ML^2 T^{-1} I]$

### (Q 8 to 9) Match the Columns

8. Match List I with List II and select the correct answer using the codes given below the lists.

	Column I	Column II
(a)	Boltzmann constant	p. $[ML^2 T^{-1}]$
(b)	Coefficient of viscosity	q. $[ML^{-1}T^{-1}]$
(c)	Planck constant	r. $[MLT^{-3}K^{-1}]$
(d)	Thermal conductivity	s. $[ML^2 T^{-2} K^{-1}]$

9. Column I gives three physical quantities. Select the appropriate units for the choices given in **Column II**. Some of the physical quantities may have more than one choice.

Column I	Column II
(a) Capacitance	(i) Ohm-second
(b) Inductance	(ii) coulomb <sup>2</sup> -joule <sup>-1</sup>
(c) Magnetic induction	(iii) coulomb (volt) <sup>-1</sup> ,
	(iv) newton (ampere metre) <sup>-1</sup> ,
	(v) volt-second (ampere) <sup>-1</sup>

### (Q 10) Integer Type

10. To find the distance d over which a signal can be seen clearly in foggy conditions, a railways engineer uses dimensional analysis and assumes that the distance depends on the mass density  $\rho$  of the fog, intensity (power/area) S of the light from the signal and its frequency f. The engineer finds that d is proportional to  $S^{1/n}$ . The value of n is



### JEE·NEET·AIIMS·CBSE·FOUNDATION

8929803804 (MON-SAT:9am-6pm) support@misostudy.com MISO STUDY INDIA PVT. LTD. 2ND FLOOR 65-A, OMPRO TOWER, KALU SARAI, NEW DELHI, DELHI 110016



## **Answer & Solution**

ANSWER				
Q1	Q2	Q3	Q4	Q5
(b)	(d)	(d)	(d)	(c)
Q6	Q7	Q8	Q9	Q10
(a), (b), (c), (d)	(b), (c)	(a) $\rightarrow$ s, (b) $\rightarrow$ q,	(a)→ (ii), (iii)	3
		$ \begin{array}{l} (a) \rightarrow s, \ (b) \rightarrow q, \\ (c) \rightarrow p, \ (d) \rightarrow r \end{array} $	(b) $\rightarrow$ (i), (v)	
			(c) $\rightarrow$ (iv)	



JEE-NEET-AIIMS-CBSE-FOUNDATION www.misostudy.com

2 8929803804 (MON-SAT:9am-6pm) support@misostudy.com MISO STUDY INDIA PVT. LTD. 2ND FLOOR 65-A, OMPRO TOWER, KALU SARAI, NEW DELHI, DELHI 110016

# CS Specially designed eBook for complete JEE syllabus

- > JEE preparation strategy & direction, speedy revision Chapter-wise important Problem-Solving
- Theory, Formulas & Diagrams to crack JEE
- > Detailed high quality video lectures by experienced faculties
- ▶ JEE full preparation for Class XI & XII





### JEE-NEET-AIIMS-CBSE-FOUNDATION www.misostudy.com

2 8929803804 (MON-FRI: 9am-6pm) support@misostudy.com MISO STUDY INDIA PVT. LTD. 2ND FLOOR 65-A, OMPRO TOWER, KALU SARAI, NEW DELHI, DELHI 110016

## Class 12 | Physics

## 01 Electrostatics-I





### Scientific eBook

This is a sample eBook. The eBook provides chapter-wise theories and examples, formulas, diagrams, and Exam pattern Problem-Solving of the full syllabus.

### Complete video lectures

The theory and Problem-Solving in this eBook provide specially designed the video lectures by experienced faculties. Get Free trial and preview on Misostudy.com.



### 01. Introduction

Electrostatics, deals with the study of charges in rest. These stationary charges occurs due to friction of two insulting bodies, therefore it is often called frictional electricity.

### **Important** points

- (i) Gravitational force is the weakest while nuclear force is the strongest force of the nature
- (ii) Nuclear force does not depend upon charge, it acts equally between proton-proton, proton neutron and neutron-neutron.
- (iii) There are weak forces acting in  $\beta$ -degradiation in radio-activity.
- (iv) A stationary charge produces electric filed while a moving charge produce electric as well as magnetic field.
- (v) Moving charge produce electric field as well as magnetic field but does not radiate energy while uniform acceleration.
- (vi) Accelerated charge produce electric field as well as magnetic field and radiate energy.

### 02. Charge

Property of a substance by virtue of which it can repel or attract another charged substance. Charges are of two types

(a) Positive charge : Lesser number of electrons than number of protons.

(b) Negative charge : More number of electrons than number of protons

Importants Points : Only, electron is responsible for a substance to be charged and not the proton.

### **Properties of Charge**

- (i) Like charges repel while unlike charges attract each other.
- (ii) Charge is quantized in nature i.e. The magnitude of charge possessed by different objects is always and integral multiple of charge of electron (or proton) i.e.  $q = \pm$  ne where n = 1, 2, 3 .....
- (iii) The minimum possible charge that can exist in nature is the charge of electron which has a magnitude of  $e = 1.60207 \times 10^{-19}$  coulomb. This is also known as quantum of charge or fundamental charge.
- (iv) In an isolated system the algebraic sum of total charge remains constant. This is the law of 'Conservation of charge'.

### 03. Coulomb's Las

The force of attraction or repulsion between two stationary point charges is directly proportional to the product of charges and inversely proportional to the square of distance between them. This force acts along the line joining the two. If  $q_1 \& q_2$  are charges in consideration r, the distance between them and F, the force acting between them



WWW.MISOStudy.com 8929803804 (MON-SAT:9am-6pm) support@misostudy.com MISO STUDY INDIA PVT. LTD. 2ND FLOOR 65-A, OMPRO TOWER, KALU SARAI, NEW DELHI, DELHI 110016





Then,  $F \propto q_1 q_2$ 

$$\therefore \quad F \propto \frac{q_1 q_2}{r^2}$$

1/2

$$\Rightarrow F = K \frac{q_1 q_2}{r^2}, \text{ where } k = \text{ constant}$$

$$\mathbf{K} = \frac{1}{4\pi\varepsilon_0\varepsilon_r} = \frac{9\times10^9}{\varepsilon_r} \mathrm{N}\,\mathrm{m}^2\mathrm{C}^{-2}$$

where,

 $\varepsilon_0$  = Electric permittivity of vacuum or air

$$= 8.85 \times 10^{-12} \text{ C}^2 \text{N}^{-1} \text{m}^{-2}$$
 and

K or  $\varepsilon_r$  = Relative permittivity or Dielectric constant or Specific inductive capacity

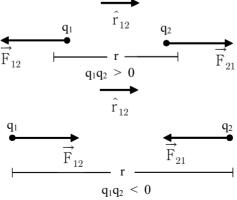
$$\varepsilon_{\rm r} = \frac{\varepsilon}{\varepsilon_0} \Longrightarrow \varepsilon = \varepsilon_0 \varepsilon_{\rm r}$$

[Newton's law for particles is analogous to coulomb's law for rest charge. The difference is that Newton's law gives attraction force while coulomb's law gives attraction as well as repulsion force]

- NOTE IN Coulomb's law is applicable to point charges only. But it can be applied for (i) distributed charges also
  - This law is valid only for stationary charges and cannot be applied for moving (ii) charges.
  - (iii) This law is valid only if the distance between two charges is not less than  $10^{-15}$ m

### Direction

Direction of the force acting between two charges depends upon their nature and it is along the line joining two charges.





www.misostudy.com 2 8929803804 (MON-SAT:9am-6pm) support@misostudy.com MISO STUDY INDIA PVT. LTD. TOWER, KALU SARAI, NEW DELHI, DELHI 110016



 $\vec{F}_{21}$  = force on  $q_2$  due to  $q_1$ 

$$\vec{F}_{21} = \frac{q_1 q_2}{4\pi\epsilon_0 \epsilon_r r_{12}^2} \hat{r}_{12} \qquad \dots \dots (A)$$

(where  $\hat{r}_{12}$  is a unit vector pointing from  $q_1$  to  $q_2$ )

$$F_{12} = \text{Force on } q_1 \text{ due to } q_2$$
  
$$\vec{F}_{12} = \frac{q_1 q_2}{4\pi\varepsilon_0\varepsilon_r r_{12}^2} \hat{r}_{21} \qquad \dots \dots (B)$$

(where  $\hat{r}_{21}$  is a unit vector pointing from  $q_2$  to  $q_1$ )

- $\Rightarrow$  Electric force between two charges not depends on neighbouring charges.
- $\Rightarrow$  If a dielectric slab ( $\in_r$ ) of thickness 't' is placed between two charges (distance d), force decreases.

$$F = \frac{Q_1 Q_2}{4\pi \in_0 r^2} \qquad \text{where } r = d - t + t \sqrt{\in_r}$$

### 04. Electric Field

A charge produces something called and electric field in the space around it and this electric field exerts a force on any charge placed in it.

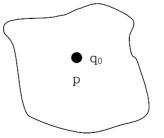
NOTE IN The electric field does not exert force on source charge.

### **Electric field Intensity**

Force experienced by a unit positive charge placed in and electric field at a point is called electric field intensity at that point. It is also known as electric field simply. Let  $q_0$  be the positive test charge placed in an electric field. If  $\vec{F}$  is the force experienced by this charge, then

$$\vec{E} = \lim_{q_0 \to 0} \frac{F}{q_0}$$

- Unit : N/C or volt/metre (i)
- This is a vector quantity and its direction is the same as force on the positive test (ii) charge.



(iii) Since  $\vec{E}$  is the force on unit charge, force on charge q is.  $\vec{F} = q\vec{E}$ .



### JEE-NEET-AIIMS-CBSE-FOUNDATION www.misostudy.com

2 8929803804 (MON-SAT:9am-6pm) support@misostudy.com TOWER, KALU SARAI, NEW DELHI, DELHI 110016

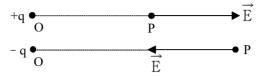


Specially designed video lectures on Misostudy.com

- (iv) Dimension is  $[M^1L^1T^{-3}A^{-1}]$
- Electric field due to a point charge is (v)

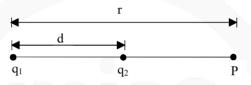
$$\vec{E} = \frac{kq}{r^2} \cdot \hat{r}$$

(vi) Direction of electric field due to positive charge is away from charge while direction of electric field due to negative charge is towards the charge.




### Special point

(a) If  $q_1$  and  $q_2$  are at a distance r and both have the same type of charge, then the distance 'd' of the point from  $q_1$  where electric field is zero is given by  $d = \frac{\sqrt{q_1} r}{(\sqrt{q_1} + \sqrt{q_2})}$ . This point will lie between line joining  $q_1 \& q_2$ .



(b) If  $q_1$  and  $q_2$  have opposite charges then distance 'd' of the point 'p' from  $q_1$  where electric field is zero is given by



(c) There charges  $+Q_1$ ,  $+Q_2$  and q are placed on a straight line. If this system of charges is in equillibrium, charge q should be a given

$$\mathbf{q} = \frac{\mathbf{Q}_1 \mathbf{Q}_2}{\left(\sqrt{\mathbf{Q}_1} + \sqrt{\mathbf{Q}_2}\right)^2}$$

- $\Rightarrow$  For measuring E practically a test charge (+ve) of magnitude much less than the source charge should be used.
- $\Rightarrow$  Electric force on a charge in uniform E is constant and hence acceleration is constant, so equations of motion can be used

(acceleration a 
$$=\frac{qE}{m}$$
)

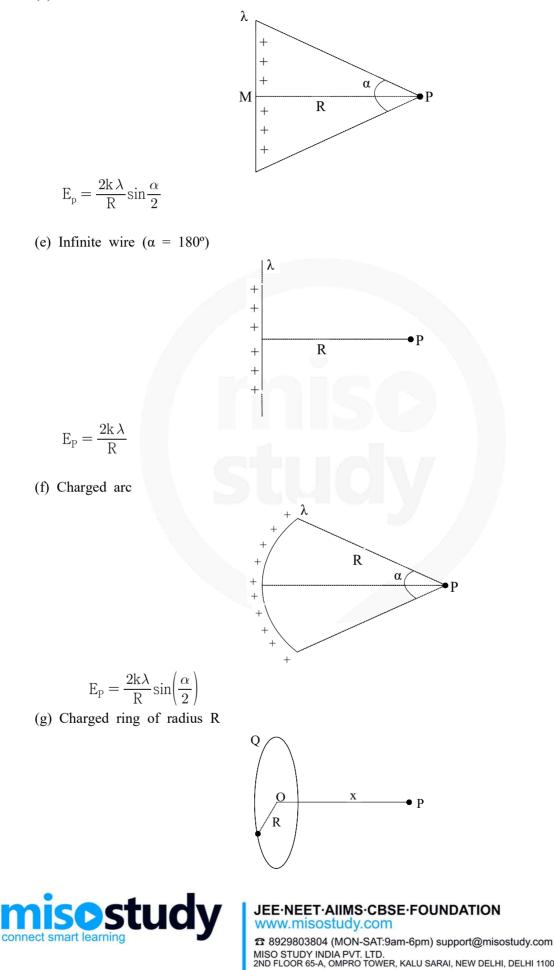
 $\Rightarrow$  Electric field due to linear charge distribution (a) Finite wire



www.misostudy.com 2 8929803804 (MON-SAT:9am-6pm) support@misostudy.com T 8929003004 (INC.) C AND A PVT. LTD. MISO STUDY INDIA PVT. LTD. 2010 ST COR 65-A. OMPRO TOWER, KALU SARAI, NEW DELHI, DELHI 110016



(d) Finite wire



OWER, KALU SARAI, NEW DELHI, DELHI 110016

at and axial point 
$$E_P = \frac{kQx}{(R^2 + x^2)^{3/2}};$$
  
 $x \gg R \implies E_P = \frac{kQ}{x^2}$   
If  
 $x \ll R \implies E_P = \frac{kqx}{R^2}$ 

As x is increases:  $\vec{E}$  due to ring first  $\uparrow$  then  $\downarrow$  and at  $X = \frac{R}{\sqrt{2}}$  it is maximum.

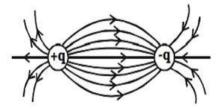
### Electric lines of forces : (ELF)

The electric field in a region can be represented by drawing certain curves known as electric lines of force.

An electric line of force is that imaginary smooth curve drawn in an electric field along which a free isolated unit positive charge moves.

### Properties

- (i) Imaginary
- (ii) Can never cross each other
- (iii) Can nerver be closed loops
- (iv) The number of lines originating or terminating on a charge is proportional to the magnitude of charge. In rationalised MKS  $\left(\frac{1}{\varepsilon_0}\right)$  system electric lines are associated with unit charge, so if a body encloses q, total lines of force associated with it (called flux) will be  $q/\varepsilon_0$ .
- (v) Total lines of force may be fractional as lines of force are imaginary.



- (vi) Lines of force ends or starts normally at the surface of a conductor.
- (vii) If there is no electric field there will be no lines of force.
- (viii) Lines of force per unit area normal to the area at a point represents magnitude of intensity, crowded lines represent strong field while distant weak field.
- (ix) Tangent to the line of force at a point in an electric field gives the direction of intensity. So a positive charge free to move follow the line of force.



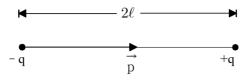
### JEE·NEET·AIIMS·CBSE·FOUNDATION www.misostudy.com

む 8929803804 (MON-SAT:9am-6pm) support@misostudy.com MISO STUDY INDIA PVT. LTD. 2ND FLOOR 65-A, OMPRO TOWER, KALU SARAI, NEW DELHI, DELHI 110016



### 05. Electric Dipole

(i) An system consisting of two equal and opposite charges separated by a small distance is termed and electric dipole.



**Example :**  $Na^+Cl^-$ ,  $H^+$   $Cl^-$  etc.

- (ii) An isolated atom is not a dipole because centre of positive charge coincides with centre of negative centres. But if atom is placed in an electric field, then the positive and negative centres are displaced relative to each other and atom become a dipole.
- (iii) DIPOLE MOMENT: The product of the magnitude of charges and distance between them is called the dipole moment.

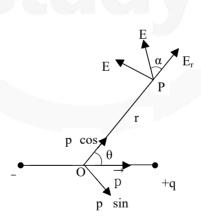
It is denoted by p and  $|p| = q \times 2\ell$ 

- (a) This is a vector quantity which is directed from negative to positive charge.
- (b) Unit : C-m
- (c) Dimension :  $[M^0L^1T^1A^1]$

### Electric field due to a dipole

- (i) There are two components of electric field at any point
  - (a)  $E_r \rightarrow$  in the direction of r
  - (b)  $E_{\theta} \rightarrow$  in the direction perpendicular to r

$$E_{\rm r} = \frac{1}{4\pi\varepsilon_0} \cdot \frac{2{\rm p}\cos\theta}{{\rm r}^3}$$
$$E_{\theta} = \frac{1}{4\pi\varepsilon_0} \cdot \left(\frac{{\rm p}\sin\theta}{{\rm r}^3}\right)$$



(i) Resultant

$$\mathbf{E} = \sqrt{\mathbf{E}_{\mathrm{r}}^{2} + \mathbf{E}_{\theta}^{2}} = \frac{\mathbf{p}}{4\pi\varepsilon_{0}\mathrm{r}^{3}}\sqrt{1 + 3\cos^{2}\theta}$$

(ii) Angle between the resultant E and r,  $\alpha$  given

by 
$$\alpha = \tan^{-1} \left( \frac{\mathbf{E}_{\theta}}{\mathbf{E}_{\mathrm{r}}} \right) = \tan^{-1} \left( \frac{1}{2} \tan \theta \right)$$



#### JEE·NEET·AIIMS·CBSE·FOUNDATION www.misostudy.com

☎ 8929803804 (MON-SAT:9am-6pm) support@misostudy.com MISO STUDY INDIA PVT. LTD. 2ND FLOOR 65-A, OMPRO TOWER, KALU SARAI, NEW DELHI, DELHI 110016



(iii) If  $\theta = 0$ , i.e point is on the axis -

$$E_{axis} = \frac{2kp}{r^3} \qquad (r \gg \ell)$$

(iv) If  $\theta = 90^{\circ}$ , i.e. point is on the line bisecting the dipole perpendicularly

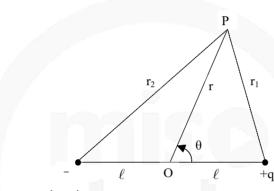
$$E_{equatorial} = \frac{kp}{r^3}$$
 (r  $\gg \ell$ )

(v) So, 
$$E_{axis} = 2E_{equatorial}$$
 (for same r)

(vi) 
$$E_{axis} = \frac{1}{4\pi\varepsilon_0} \cdot \frac{2 \text{ pr}}{(r^2 - \ell^2)^2}$$

$$E_{\text{equatorial}} = \frac{1}{4\pi\varepsilon_0} \cdot \frac{p}{\left(r^2 + \ell^2\right)^{3/2}}$$
  
where  $p = q \cdot (2\ell)$ 

(vii)



potential at a general point.  $1 \quad p \cos \theta$ 

$$V = \frac{1}{4\pi\varepsilon_0} \frac{p\cos}{r^2}$$

(viii)If  $\theta = 0^\circ$ ,  $V_{axis} = \frac{kp}{r^2}$ 

- (ix) If  $\theta = 90^{\circ}$ ,  $V_{equator} = 0$
- (x) Here we see that V = 0 but  $E \neq 0$  for points at equatorial position.
- (xi) Again, if r >> d is not true and  $d = 2\ell$ ,

$$\begin{aligned} \mathbf{V}_{\text{axis}} &= \frac{1}{4\pi\varepsilon_0} \cdot \frac{\mathbf{p}}{\left(\mathbf{r}^2 - \ell^2\right)} \\ \mathbf{V}_{\text{equator}} &= 0 \end{aligned}$$

NOTE 🖙

- (i) This is not essential that at a point, where E = 0, V will also be zero there eg. inside a uniformly charged sphere, E = 0 but  $V \neq 0$ 
  - (ii) Also if V = 0, it if not essential for E to be zero eg. in equatorial position of dipole V = 0, but  $E \neq 0$

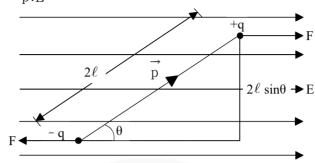


WWW.MISOStUdy.com ☎ 8929803804 (MON-SAT:9am-6pm) support@misostudy.com MISO STUDY INDIA PVT. LTD. 2ND FLOOR 65-A, OMPRO TOWER, KALU SARAI, NEW DELHI, DELHI 110016



### Electric Dipole In an Electric Field - Uniform Electric Field

- (i) When an electric dipole is placed in a uniform electric dipole, A torque acts on it which subjects the dipole to rotatory motion. This  $\tau$  is given by  $\tau = pE \sin\theta$  or  $\vec{\tau} = \vec{p} \times \vec{E}$
- (ii) Potential energy of the dipole  $U = -pE\cos\theta = -\overrightarrow{p}.\overrightarrow{E}$



### Cases

- (a) If  $\theta = 0^{\circ}$ , i.e.  $p \parallel E, \tau = 0$  and U = -pE, dipole is in the minimum potential energy state and no torque acting on it and hence it is in the stable equilibium state.
- (b) For  $\theta = 180^{\circ}$ , i.e. p and E are in opposite direction, then  $\tau = 0$  but U = pE which is maximum potential energy state. Although it is in equilibium but it is not a stable state and a slight perturbation can disturb it.
- (c)  $\theta = 90^{\circ}$ , i.e.  $p \perp E$ , then  $\tau = pE$  (maximum) and U = 0

### Work done in rotating an electric dipole in and electric field

- (i) To rotate the dipole by an angle  $\theta$  from the state of stable equilibrium W = PE  $(1 \cos \theta)$ .
- (ii) Work done in rotating the dipole from  $\theta_1$  to  $\theta_2$  in an uniform electric filed  $W = pE \ (\cos\theta_1 - \cos\theta_2)$
- (iii) Work done in rotating the dipole through  $180^{\circ}$  from stable equilibrium state W = 2pE = 2 (potential energy)

### 06. Electric Flux

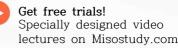
- (i) It is denoted by ' $\phi$ '.
- (ii) It is a scalar quantity.
- (iii) It is defined as the total number of lines of force passing normally through a curved surface placed in the field.
- (iv) It is given by the dot product of E and normal infinitesimal ds area integrated over a closed surface.

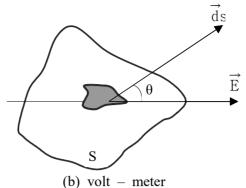
$$\phi = \oint \vec{E} \cdot \vec{ds}$$
  
$$\phi = \oint \vec{E} \cdot \vec{ds} = \oint Eds \cos \theta$$

where  $\theta$  = angle between electric field and normal to the area



WWW.MISOStUdy.com ☎ 8929803804 (MON-SAT:9am-6pm) support@misostudy.com MISO STUDY INDIA PVT. LTD. 2ND FLOOR 65-A, OMPRO TOWER, KALU SARAI, NEW DELHI, DELHI 110016





- (v) Unit : (a)  $N-m^2/C$
- (vi) Dimension :  $[ML^3T^{-3}A^{-1}]$
- (vii) Flux due to a positive charge goes out of the surface while that due to negative charge comes into the surface.
- (viii) Value of electric flux is independent of shape and size of the surface.
- (ix) If only a dipole is present in the surface then net flux is zero.
- (x) Net flux from a surface is zero does not imply that intensity of electric field is also zero.

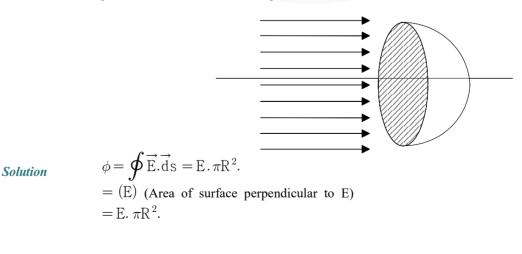
### 07. Gauss's Law

This law states that electric flux  $\phi_{\rm E}$  through any closed surface is equal to  $1/\varepsilon_0$  times the net charge 'q' enclosed by the surface i.e

$$\phi_{\rm E} = \oint \vec{\rm E} \cdot \vec{\rm d} \, {\rm s} = \frac{{\rm q}}{\varepsilon_0}$$

### Important point about flux

- (i) Independent of distances between charges inside the surface and their distribution.
- (ii) Independent of shape, size and nature of surface.
- (iii) Net flux due to a charge outside the surface will be zero.
- (iv) Gauss law is valid only for the vector fields which obey inverse square law
- *Example* A hemispherical surface of radius R is kept in a uniform electric field E such that E is parallel to the axis of hemi-sphere, Net flux from the surface will be





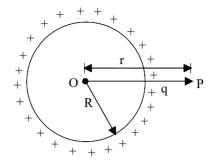
#### JEE·NEET·AIIMS·CBSE·FOUNDATION www.misostudy.com

8929803804 (MON-SAT:9am-6pm) support@misostudy.com MISO STUDY INDIA PVT. LTD. 2ND FLOOR 65-A, OMPRO TOWER, KALU SARAI, NEW DELHI, DELHI 110016



### 08. Application of Gauss's Law

Electric field due to a solid conducting sphere/Hollow conducting sphere.



(i) **Case:**  $\mathbf{1} \mathbf{r} > \mathbf{R}$   $\vec{E} = \frac{\mathbf{kq}}{\mathbf{r}^2}\hat{\mathbf{r}} = \frac{1}{\varepsilon_0}\frac{\sigma \mathbf{R}^2}{\mathbf{r}^2}\hat{\mathbf{r}}$ 

**Case:** 2  $\mathbf{r} = \mathbf{R}$   $\overrightarrow{E} = \frac{\sigma}{\varepsilon_0} \hat{\mathbf{r}}$ Correct 3  $\mathbf{r} < \mathbf{R}$   $\overrightarrow{E} = 0$ 

i.e. At point interior to a conducting or a hollow sphere, electric field intensity is zero.

(ii) For points outside the sphere, it behaves like all the charge is present at the centre.

(iii) Intensity of electric field is maximum at the surface

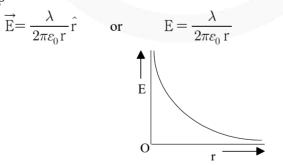
### Imp.

(iv) Electric field at the surface is always perpendicular to the surface.

(v) For points, near the surface of the conductor,  $E = \frac{\sigma}{\varepsilon_0}$  perpendicular to the surface

### Electric field due to infinitely long charge

- (i) A long wire is given a line charge density  $\lambda$ . If wire is positively charged, direction of E will be away from the wire (outward  $\perp$ ) while fro a negatively charged wire, direction of E will be (inward  $\perp$ ) towards the wirde.
- (ii) E at point p



(iii) Potential difference between points A (r<sub>1</sub>) & B(r<sub>2</sub>) = V<sub>2</sub> - V<sub>B</sub> =  $\frac{\lambda}{2\pi\epsilon_0} \ell n \left(\frac{r_2}{r_1}\right)$ (iv) Potential difference between points A (r<sub>1</sub>) & B(r<sub>2</sub>) = V<sub>2</sub> - V<sub>B</sub> =  $\frac{\lambda}{2\pi\epsilon_0} \ell n \left(\frac{r_2}{r_1}\right)$ 



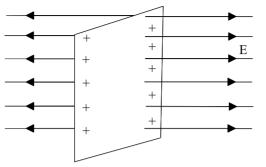
JEE·NEET·AIIMS·CBSE·FOUNDATION www.misostudy.com 2 8929803804 (MON-SAT:9am-6pm) support@misostudy.com

TOWER, KALU SARAI, NEW DELHI, DELHI 110016



### Electric field at a point due to an infinite sheet of charge

(i) If  $\sigma$  = surface charge density. Intensity at points near to the sheet  $\vec{E} = \frac{\sigma}{2\epsilon_0}\hat{r}$ 



- (ii) Direction of electric field is perpendicular to the sheet of charge.
- (iii) Intensity of electric field does not depend upon the distance of points from the sheet for the points in front of sheet i.e. There is an equipotential region near the charged sheet.
- (iv) Potential difference between two points A & B at distances r1 & r2 respectively is

$$\mathbf{V}_{\mathrm{A}} - \mathbf{V}_{\mathrm{B}} = \frac{\sigma}{2\varepsilon_0} (\mathbf{r}_2 - \mathbf{r}_1)$$

### Electric field due to infinite charged metal plate

(i) Intensity at points near the plate  $\vec{E} = \frac{\sigma}{\varepsilon_0} \hat{r}$ 

where  $\sigma$  = surface charge density

(ii) E is independent of distance of the point from the plate and also of the area of sheet i.e. There is an equipotential region near the plate.

- (iii) Direction of electric field is perpendicular to the palate.
- (iv) Potential difference between two point A ( $r_1$ ) and B ( $r_2$ ) ( $r_1 < r_2$ ) near the plate is

$$\Delta \mathbf{V} = \mathbf{V}_{\mathbf{A}} - \mathbf{V}_{\mathbf{B}} = \frac{\sigma}{\varepsilon_0} (\mathbf{r}_2 - \mathbf{r}_1)$$

### Electric field due to charged ring : Q charge is distributed over a ring of radius R.

(i) Intensity of electric field at a distance x from the centre of ring along it's axis-

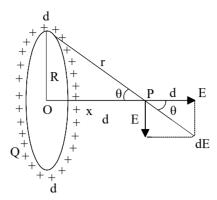
$$E = \frac{1}{4\pi\varepsilon_0} \frac{Q\cos\theta}{r^2} = \frac{Qx}{4\pi\varepsilon_0} (\because \cos\theta = x/r)$$
$$= \frac{1}{4\pi\varepsilon_0} \frac{Qx}{(R^2 + x^2)^{3/2}} [\because r = \sqrt{R^2 + x^2}]$$

and it's direction will be along the axis of the ring.

#### JEE·NEET·AIIMS·CBSE·FOUNDATION www.misostudy.com

☎ 8929803804 (MON-SAT:9am-6pm) support@misostudy.com MISO STUDY INDIA PVT. LTD. 2ND FLOOR 65-A, OMPRO TOWER, KALU SARAI, NEW DELHI, DELHI 110016





- (ii) Intensity will be zero at the centre of the ring.
- (iii) Intensity will be maximum at a distance  $\mathbb{R}/\sqrt{2}$  from the centre and

$$\mathbf{E}_{\max} = \frac{2}{3\sqrt{3}} \cdot \frac{1}{4\pi\varepsilon_0} \cdot \frac{\mathbf{Q}}{\mathbf{R}^2}$$

(iv) Electric potential at a distance x from centre,

$$\mathbf{V} = \frac{1}{4\pi\varepsilon_0} \frac{\mathbf{Q}}{\sqrt{(\mathbf{x}^2 + \mathbf{R}^2)}}$$



JEE·NEET·AIIMS·CBSE·FOUNDATION www.misostudy.com

む 8929803804 (MON-SAT:9am-6pm) support@misostudy.com MISO STUDY INDIA PVT. LTD. 2ND FLOOR 65-A, OMPRO TOWER, KALU SARAI, NEW DELHI, DELHI 110016



Get free trials! Specially designed video lectures on Misostudy.com

### JEE Main Pattern Exercise (1)

1. Two positive ions, each carrying charge q separated by distance d. If F is Force of repulsion between the ions, the number of electrons missing form each ion will be

(a) 
$$\frac{4\pi\varepsilon_0 Fd^2}{q^2}$$
  
(b) 
$$\frac{4\pi\varepsilon_0 Fd^2}{e^2}$$
  
(c) 
$$\sqrt{\frac{4\pi\varepsilon_0 Fe^2}{d^2}}$$
  
(d) 
$$\sqrt{\frac{4\pi\varepsilon_0 Fd^2}{e^2}}$$

2. An electron is moving round the nucleus of a hydrogen atom in a circular orbit of radius r. The coulomb force F between two is

(a) 
$$-K\frac{e^3}{r^3}\hat{r}$$
  
(b)  $K\frac{e^2}{r^3}\vec{r}$   
(c)  $-K\frac{e^2}{r^3}\vec{r}$   
(d)  $K\frac{e^2}{r^3}\hat{r}$ 

- 3. Two point charges +8q and -2q are located at x=0 and x=L. The location of a point on X-axis at which the value of  $\vec{E}_N$  is zero will be
  - (a) 2*L*
  - (b)  $\frac{L}{4}$
  - (c) 8L
  - (d) 4L

4. A charge of magnitude 3e and mass 2m is moving in an electric field  $\vec{E}$ . The acceleration



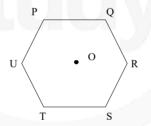
#### JEE-NEET-AIIMS-CBSE-FOUNDATION www.misostudy.com 8929803804 (MON-SAT:9am-6pm) support@misostudy.com MISO STUDY INDIA PVT. LTD. 2ND FLOOR 65-A, OMPRO TOWER, KALU SARAI, NEW DELHI, DELHI 110016



imparted to the charge is

- (a)  $\frac{2 Ee}{3m}$ (b)  $\frac{3 Ee}{2m}$
- (c)  $\frac{2m}{3Ee}$
- (d)  $\frac{3m}{2 Ee}$
- 5. Two charges, each equal to q, are kept at x =-a and x = a on the x-axis. A particle of mass m and charge q₀ = q/2 is placed at the origin. If charge q₀ is given a small displacement y(y ≪ a) along the y-axis, the net force acting on the particle is proportional to

  (a) y
  (b) -y
  - (c)  $\frac{1}{y}$ (d)  $-\frac{1}{y}$
- 6. Six charges, three positive and three negative of equal magnitude are to be placed at the vertices of a regular hexagon such that the electric field at *O* is double the electric field when only one positive charge of same magnitude is placed at R. Which of the following arrangements of charge is possible for, P, Q, R, S, T and U respectively?



- (a) +,-,+,-,-,+(b) +,-,+,-,+,-
- (c) +,+,-,+,-,-
- (d) -,+,+,-,+,-
- 7. Three concentric metallic spherical shells of radii R, 2R and 3R are given charges  $Q_1$ ,  $Q_2$  and  $Q_3$ , respectively. It is found that the surface charge densities on the outer surfaces of the shells are equal. Then, the ratio of the charges given to the shells,  $Q_1:Q_2:Q_3$ , is

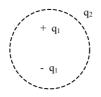
www.misostudv.com

- (a) 1:2:3
- (b) 1:3:5
- (c) 1:4:9
- (d) 1:8:18



 ช 8929803804 (MON-SAT:9am-6pm) support@misostudy.com MISO STUDY INDIA PVT. LTD. 2ND FLOOR 65-A, OMPRO TOWER, KALU SARAI, NEW DELHI, DELHI 110016

- Get free trials! Specially designed video lectures on Misostudy.com
- 8. Consider the charge configuration and a spherical Gaussian surface as shown in the figure. When calculating the flux of the electric field over the spherical surface, the electric field will be due to



(a) q<sub>2</sub>

- (b) only the positive charges
- (c) all the charges
- (d)  $+q_1$  and  $-q_1$
- 9. Consider a neutral conducting sphere. A positive point charge is placed outside the sphere. The net charge on the sphere is then



- (a) negative and distributed uniformly over the surface of the sphere
- (b) negative and appears only at the point on the sphere closest to the point charge
- (c) negative and distributed non-uniformly over the entire surface of the sphere
- (d) zero
- 10. An elliptical cavity is carved within a perfect conductor. A positive charge q is placed at the centre of the cavity. The points A and B are on the cavity surface as shown in the figure. Then



- (a) electric field near A in the cavity = electric field near B in the cavity
- (b) charge density at A = charge density at B
- (c) potential at  $A \neq$  potential at B
- (d) total electric field flux through the surface of the



WWW.MISOStUdy.com ☎ 8929803804 (MON-SAT:9am-6pm) support@misostudy.com MISO STUDY INDIA PVT. LTD. 2ND FLOOR 65-A, OMPRO TOWER, KALU SARAI, NEW DELHI, DELHI 110016



# **Answer & Solution**

ANSWER				
Q1	Q2	Q3	Q4	Q5
(d)	(c)	(b)	(b)	(b)
Q6	Q7	Q8	Q9	Q10
(c)	(a)	(c)	(d)	(d)



JEE-NEET-AIIMS-CBSE-FOUNDATION www.misostudy.com

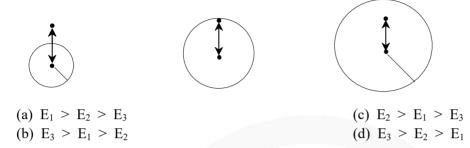
2 8929803804 (MON-SAT:9am-6pm) support@misostudy.com MISO STUDY INDIA PVT. LTD. 2ND FLOOR 65-A, OMPRO TOWER, KALU SARAI, NEW DELHI, DELHI 110016



Get free trials! Specially designed video lectures on Misostudy.com

### JEE Advanced Pattern **Exercise** (1)

1. Charges Q, 2Q and 4Q are uniformly distributed in three dielectric solid spheres 1, 2 and 3 of radii R/2, R and 2R respectively, as in figure. If magnitudes of the electric fields at point P at a distance R from the centre of spheres 1, 2 and 3 are E1, E2 and E3 respectively, then



- 2. An electron of mass  $m_{e_{e}}$  initially at rest, moves through a certain distance in uniform electric field in time  $t_1$ . A proton of mass  $m_{p_1}$  also, initially at rest, takes time  $t_2$  to move through an equal distance in this uniform electric field. Neglecting the effect of gravity, the ratio  $t_2/t_1$  is nearly equal to
  - (a) 1
  - (b)  $(m_p/m_e)^{1/2}$
  - (c)  $(m_e/m_p)^{1/2}$
  - (d) 1836
- 3. A charge q is placed at the centre of the line joining two equal charges Q. The system of the three charges will be in equilibrium if q is equal to
  - (a)  $-\frac{Q}{2}$ (b)  $-\frac{Q}{4}$ (c)  $+\frac{Q}{4}$ (d)  $+\frac{Q}{2}$
- 4. Two equal negative charge -q are fixed at point (0, -a) and (0,a) on y-axis. A positive charge Q is released from rest at the point (2a, 0) on the x-axis. The charge Q will
  - (a) execute simple harmonic motion about the origin
  - (b) move to the origin and remain at rest
  - (c) move to infinity
  - (d) execute oscillatory but not simple harmonic motion

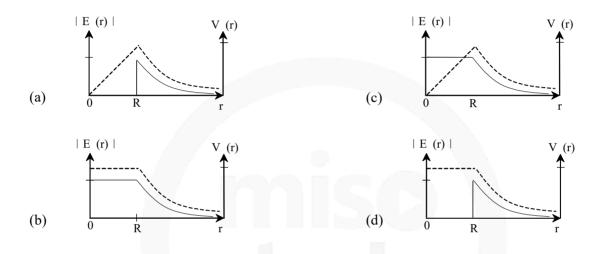


2 8929803804 (MON-SAT:9am-6pm) support@misostudy.com TOWER, KALU SARAI, NEW DELHI, DELHI 110016

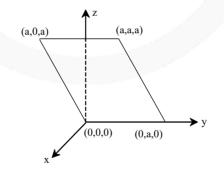
AIIMS·CBSE·FOUNDATION



- 5. Assume that an electric filed  $\vec{E} = 30x^2 \hat{i}$  exists in space. Then, the potential difference  $V_A V_o$ , where is the potential at the origin and  $V_A$  the potential at x = 2 m is
  - (a) 120 J
  - (b) -120 J
  - (c) -80 J
  - (d) 80 J
- 6. Consider a thin spherical shell of radius R with its centre at the origin, carrying uniform positive surface charge density. The variation of the magnitude of the electric field |E(r)| and the electric potential V(r) with the distance r from the centre, is best represented by which graph?



7. Consider an electric field  $\vec{E} = \hat{E}_0$ , where  $E_0$  is a constant. The flux through the shaded area (as shown in the figure) due to this field is



(a)  $2E_0a^2$ 

(b) 
$$\sqrt{2}E_0a^2$$

(c)  $E_0 a^2$ 

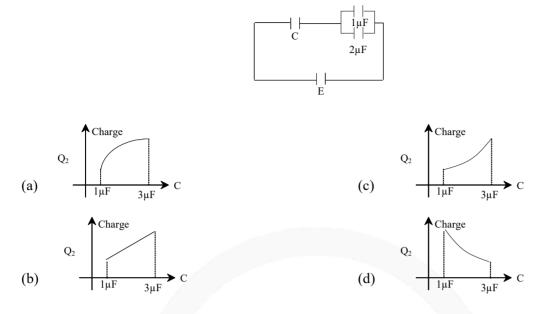
(d) 
$$\frac{E_0 a^2}{\sqrt{2}}$$



WWW.Misostudy.com 8929803804 (MON-SAT:9am-6pm) support@misostudy.com MISO STUDY INDIA PVT. LTD. 2ND FLOOR 65-A, OMPRO TOWER, KALU SARAI, NEW DELHI, DELHI 110016



8. In the given circuit, charge  $Q_2$  on the  $2\mu F$  capacitor changes as C is varied from  $1\mu F$  to  $3\mu F$ .  $Q_2$  as a function of C is given properly by (figures are drawn schematically and are not to scale)



- 9. Two non-conducting solid spheres of radii R and 2R, having uniform volume charge densities  $\rho_1$  and  $\rho_2$  respectively, touch each other. The net electric field at a distance 2R from the centre of the smaller sphere, along the line joining the centre of the spheres, is zero. The ratio  $\rho_1/\rho_2$  can be.
  - (a) -4
  - (b)  $\frac{-32}{25}$ (c)  $\frac{32}{25}$
  - (d) 4
- 10. Four point charges, each of +q, are rigidly fixed at the four corners of a square planar soap film of side a. The surface tension of the soap film is  $\gamma$ . The system of charges and planar film are in equilibrium, and  $a = k \left[\frac{q^2}{\gamma}\right]^{1/N}$ , where k is a constant. Then N is.



www.misostudy.com ☎ 8929803804 (MON-SAT:9am-6pm) support@misostudy.com MISO STUDY INDIA PVT. LTD. 2ND FLOOR 65-A, OMPRO TOWER, KALU SARAI, NEW DELHI, DELHI 110016



# Answer & Solution

ANSWER				
Q1	Q2	Q3	Q4	Q5
(c)	(b)	(b)	(d)	(c)
Q6	Q7	Q8	Q9	Q10
(d)	(c)	(a)	(b)	N = 3



JEE-NEET-AIIMS-CBSE-FOUNDATION www.misostudy.com

2 8929803804 (MON-SAT:9am-6pm) support@misostudy.com MISO STUDY INDIA PVT. LTD. 2ND FLOOR 65-A, OMPRO TOWER, KALU SARAI, NEW DELHI, DELHI 110016